Compact Waterproof Data Logger

TR-5i Series



Infrared Interface Easy-to-Read Display Durable Waterproof Loggers





User Friendly Interface means: Power through Simplicity

The TR-5i Series is a family of data loggers designed to measure and record a variety of items: from temperature to pulse. The recorded data can then be easily collected with a compatible portable Data Collector or downloaded directly to a PC with a Communication Port.

Record → Collect → Analyze The TR-5i Series makes it easy as 1-2-3

Data Loggers

Measure / Record

- Temperature Pt100 / Pt1000
- ThermocoupleVoltage4-20mA
- Pulse



means Wider Application Possibilities Low Energy Consumption The compact size allows it to be placed

Design means Longer **Battery Life** possible. Battery replacement

for a new battery.







almost anywhere. Also, its durable body with

waterproof and dust proof capacity makes it

Warning LED on Unit

When a set limit has been exceeded the Warning LED will flash and a message will be displayed to give you the cause.



Data Collection Devices

Collect and Download Data

Via Infrared or Optical Communication



On-site Data Collection On-the-spot Data Checking

Data collection via IR communication makes it possible to collect recorded data without ever having to move or touch the logger. The collected data can then be checked there on the spot...no need for a PC.



Simple! Quick!

Recorded Data can be downloaded directly to a PC using a Communication Port: just connect and place logger on port. One unit of full data can be downloaded in just 25 seconds!

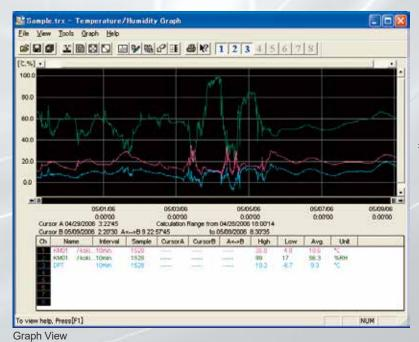




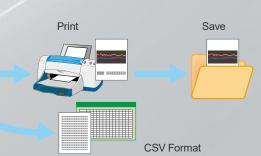
Software

Manage Settings and Analyze Data

This free of charge software is bundled with the Data Collection Device. Our user-friendly software makes all types of settings a snap: from setting up recording conditions and warning monitoring to carrying out adjustments and other functions. An easy to use graph program is also included for viewing, analyzing, and printing data.







Variety of Data Loggers to Meet Your Needs

Temperature









TR-51i

Measurement Range: -40 to 80 °C Water Resistance: IP67 (Immersion Proof)

Temperature Sensor: Thermistor

TR-52i

Measurement Range: -60 to 155 °C

Water Resistance: IP64 (splash proof / rated for use in daily life)

External Temperature Sensor (TR-5106) Included

Voltage





TR-55i-V

Measurement Range: 0 to 22 V Input Module (VIM-3010) Included Measurement Resolution: Minimum of 0.1 mV

Preheat Function

4-20mA



TR-55i-mA

Measurement Range: 0 to 20 mA (Operational up to 40 mA) Input Module (AIM-3010) Included

Temperature - Thermocouple





TR-55i-TC

Measurement Range:

K: -199 to 1300 °C

J: -199 to 750 °C

T: -199 to 400 °C

S: -20 to 1700 °C

Input Module (TCM-3010) Included (Sensor not sold by T&D)

Temperature - Pt100 / Pt1000





TR-55i-Pt

Measurement Range: -199 to 600 °C

Input Module (PTM-3010) Included (Sensor sold separately)

Pulse Count



TR-55i-P

Measurement Range: Pulse count 0-61,439 Signal Input: Contact Input / Voltage Input

Input Frequency: 0 - 3.5 kHz Input Cable (PIC-3150) Included

For use with Voltmeters, Flow Meters and Passage Counters



EN 12830 Compliance

TR-51i and TR-52i data loggers comply with EN12830, the European Standard regarding temperature recorders for the transport, storage and distribution of chilled, frozen, deepfrozen and quick-frozen food.

Downloading Recorded Data / Graph Display

Portable Data Collector TR-57DCi

- □ Collect data on site; No PC necessary.
- Data can be downloaded via Infrared or Optical Communication.
- One logger at full storage capacity can be downloaded via IR communication in 55 seconds or via optical communication in about 24 seconds.
- ▶ The collected data can be immediately viewed on site and checked for warning occurrences.
- The Data Collector can store recorded data from up to 16 loggers at full capacity.



Communication Port TR-50U2

- Use for downloading data directly to a PC
- Download data from a logger at full storage capacity in about 25 seconds.
- The unit operates via USB bus power so no need for more wires and plugs.
- Possible to specify a time period of data for downloading so you get only the data you want.



High Performance Software

Intuitive User Friendly Graph

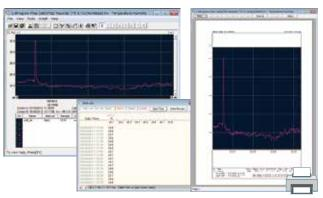
The software makes it possible to make various detailed recording settings such as the interval at which you want recording to occur and the timing of recording start.



By making upper and lower limit settings it is possible to monitor measurements for warnings and when one occurs the unit's LED will flash. It is also possible to find out the time of the warning.



The included Graph application enables easy analysis of the recorded data.

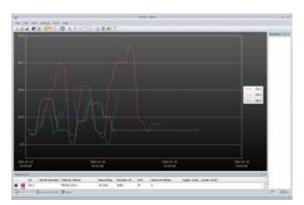


It is possible to output data as text format file (CSV) for use with common spreadsheet software.



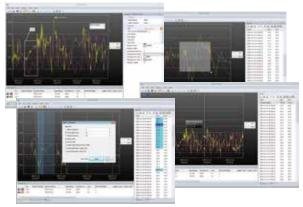
Next Generation Graph Application: "T&D Graph (beta version)"

All data can be viewed in one graph window, regardless of the data format or from what type of device the data came from.



- Compatible with recorded data of any format from all T&D loggers
- Even from multiple sets of data it is possible to open only the data you wish to view by specifying filters.

Provides even more visual ways to display and analyze recorded data.



- Save memos, comments and figures with the graph.
- · Search and filter recorded data to get only the data you need
- · Merge multiple sets of data

Temperature Sensors for TR-52i

Measurement Range: -60 to 155°C, Sensor Temperature Durability: -70 to 180°C

Accuracy (TR-5620 excluded): Avg. ± 0.3°C at -20 to 80°C, Avg. ± 0.5°C at -40 to -20°C / 80 to 110°C, Avg. ± 1.0°C at -60 to -40°C / 110 to 155°C

Materials: ① Thermistor ② Stainless Tube (SUS316) ③ FEP Shrink Tube ④ FEP Cable ⑤ Fluoropolymer Mold

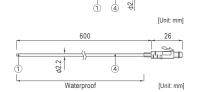
Fluoropolymer Coated Sensor

TR-5101

Response Time (90%): Approx. 80 sec. (in air)

TR-5106

Response Time (90%): Approx. 80 sec. (in air) Approx. 7 sec. (in agitated water)

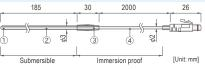


Stainless Protection Sensor

TR-5220

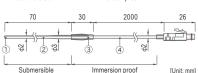
26

Response Time (90%): Approx. 150 sec. (in air) Approx. 7 sec. (in agitated water)



TR-5320

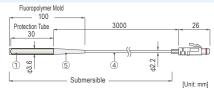
Response Time (90%): Approx. 90 sec. (in air) Approx. 3 sec. (in agitated water)



Underwater Sensor

TR-5530

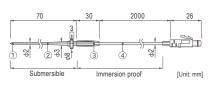
Response Time (90%): Approx. 150 sec. (in air) Approx. 15 sec. (in agitated water)



TR-5420

Response Time (90%): Approx. 90 sec. (in air)

Approx. 3 sec. (in agitated water)



High Sensitivity Ultra-thin Sensor

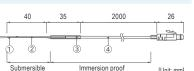
TR-5620

Accuracy

Avg. ±0.5°C at -20 to 60°C Avg. ±1.0°C

at -60 to -20°C, 60 to 80°C Avg. ±2.0°C at 80 to 155°C Response Time (90%):

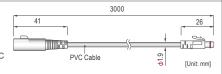
Approx. 50 sec. (in air) Approx. 1 sec. (in agitated water)



Temperature Sensor Extension Cable for RTR-502 / 502L

TR-2C30

Waterproof Capacity Splash proof (rated for use in daily life) Temperature Durability: -25 to 60°C



(2)

= (3)

(3)

Polyamide

[Unit: mm]

PVC Cable

Note: Only one extension cable per sensor

Input Modules for TR-55i


Thermocouple Module (TR-55i-TC)

TCM-3010

Compatible Sensors: Thermocouple: Type K, J, T, S

Sensor Connection: Miniature Thermocouple Connector Operating Environment:

Temperature: -40 to 80°C Humidity: 90%RH or less (no condensation)



Non-Waterproof

Non-Waterproof

Polyamide

Polyamide

78

PVC Cable

PVC Cable

[Unit: mm]

Pt Module (TR-55i-Pt)

PTM-3010

Compatible Sensors: Pt100 (3-wire, 4-wire),

Pt1000 (3-wire, 4-wire) In the case of a 4-wire sensor, one wire

will be left unused.

Sensor Connection:

Screw Clamp Terminal Block: 3-Terminal

Square Washer (3-M3.5)

Operating Environment:

Temperature: -40 to 80°C, Humidity: 90%RH or less (no condensation)

4-20mA Module (TR-55i-mA)

AIM-3010

Measurement Range:

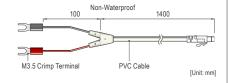
0 to 20mA (Operational up to 40 mA) Accuracy:

±0.05 mA + 0.3 % of reading (10 to 40°C) Operating Environment:

Temperature: -40 to 80°C, Humidity: 90%RH or less (no condensation)

Pulse Input Cable (TR-55i-P)

PIC-3150



Voltage Module (TR-55i-V)

VIM-3010

(10 to 40 °C)

Measurement Range: 0 to 22 V Accuracy: ±0.5 mV + 0.3 % of reading

Measurement Resolution: Minimum of 0.1mV

Preheat Function: 3V to 20V. 100mA

Operating Environment:Temperature: -40 to 80°C, Humidity: 90%RH or less (no condensation)

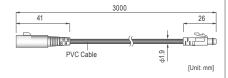
19.4

19.4

Extension Cable

TR-3C30

Waterproof Capacity: Splash proof (rated for use in daily life) Temperature Durability: -25 to 60 °C



Note: Only one extension cable per input module

Common for TR-51i / 52i / 55i

Maintenance Set

TR-00P1

Included: Rubber Packing, Silica Gel, Double-Sided Adhesive Tape, Lock Screw

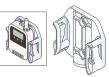


Wall Attachment

TR-05K3

Accessories: Screws and Double-sided adhesive tape Materials: Polycarbonate

Note: Cracking may occur if polycarbonate is exposed to strong impact at temperatures of -30°C or lower.



Material: Polycarbonate

Pt100 Sensors for TR-55i-Pt A Sensor Type D TR-8100 (Economical Type) Temperature Measurement Range: -50 to 200°C Thermal Time Constant: Approx. 4.5 sec. (in agitated water) Heat Resistance: -70 to 180°C TR-8110 (Regular Type) С Temperature Measurement Range: -200 to 350°C Thermal Time Constant 8 Approx. 2 sec. (in agitated water) 50 Heat Resistance: -70 to 180°C [Unit: mm] TR-8120 (Low to High Temp C D Type) Temperature Measurement Range: 82 (4) -200 to 500°C Thermal Time Constant: Approx. 2 sec. (in agitated water) Heat Resistance: -70 to 180°C [Unit: mm] С TR-8130 (Handy Type) Temperature Measurement Range: -50 to 200°C <u>@</u> BOOK Thermal Time Constant: (5) (6) Approx. 2.5 sec. (in agitated water) 50 Heat Resistance: -25 to 80°C -25 to 60°C [Unit: mm] Note: Stated thermal time constant is for sensors with a protection Tube diameter of ϕ 3.2. Materials: ① Sensor (Pt100), ② Stainless Protection Tube (SUS316), ③ Sleeve (SUS304),

4 FEP Cable, § PVC Cable, § Crimp Terminals

Sensor Configuration & Ordering

To order, create the model number by selecting [A], [B], [C], [D] (See below). Pt100 Sensors are produced only upon receipt of order; therefore please allow three weeks from the time of order until shipping.

Sensor Specification

Sensor Device	Pt100	
Electrical Current	less than 2mA	
Insulation Resistance	DC500V over 10MΩ	
Conductor	3 wire type	

Range of Error	± (0.15 + 0.002 × t) °C (t = absolute value of measurement)
Water Resistance	None (only stainless protection tube is wter resistant)

TR-81 A - B - C - DM

A Sensor Type

00, 10, 20, or 30

C Sensor Protection Tube Length The protection Tube is available in 50 millimeter units in lengths from 50mm to 2000mm.

D Sensor Cable Length

The sensor cable is available in 1 meter units in lengths from 1 meter to 99 meters.

B Sensor Protection Tube Diameter

Please select from below

	TR-8100	TR-8110	TR-8120	TR-8130
φ2.0	-	0	-	-
φ2.3	0	0	-	-
φ3.0	0	0	-	-
φ3.2	0	0	0	0
φ4.8	0	0	0	0
φ6.0	0	0	-	-
φ6.4	-	-	0	-

© Recommended O Avaiable - Not available

Sensor Model Number Examples:

EX1: Economical type with 2.3mm diameter x 50mm sheath with 1m of cable:

Model Number: TR-8100-2.3-50-1M EX2: Low to high temp type with 3.2 mm diameter x 200 mm sheath with 5m of cable: Model Number: TR-8120-3.2-200-5M

ΓR-51i / 52i Specification	IS		
Unit Type	TR-51i	TR-52i	
Measurement Channels	Temperature 1ch	Temperature 1ch	
Sensor	Thermistor (Internal)	Thermistor	
Measurement Units	°C, °F	°C, °F	
Measurement Range	-40 to 80°C	-60 to 155°C	
Accuracy	Avg.±0.5°C	Avg.±0.3°C at -20 to 80 °C Avg.±0.5 °C at -40 to -20 °C, 80 to 110 °C Avg.±1.0 °C at -60 to -40 °C, 110 to 155 °C	
Measurement Resolution	0.1°C	0.1°C	
Reponsiveness	Thermal Time Constant: Approx. 15 min. Response Time (90%): Approx. 35 min.	Thermal Time Constant: Approx. 30 sec. (in air) Approx. 4 sec. (in agitated water) Response Time (90%): Approx. 80 sec. (in air) Approx. 7 sec. (in agitated water)	
Logging Capacity	16,000 readings		
Recording Interval	Select from 15 choices: 1, 2, 5, 10, 15, 20, 30 sec. or 1, 2, 5, 10, 15, 20, 30, 60 min.		
Recording Mode	Endless (Overwrite oldest data when capacity is full) or One Time (Stop recording when capacity is full)		
LCD Display Items	Measurements, Recording Status, Battery Life Warning, etc.		
Communication Interfaces	Optical Communication / Infrared Communication: IrPHY 1.2 low power		
Power	Lithium Battery LS14250 x 1		
Battery Life (*1)	Approx. 4 years (2 years with Infrared Communication Enabled)		
Dimensions	H 62 mm x W 47mm x D 19 mm (excluding protrusions and sensor)		
Weight	Approx. 45 g		
Operating Environment	-40 to 80°C		
Waterproof Capacity	IP67: Immersion proof	IP64: Splash proof (rated for use in daily life) (*2)	
Accessories	- Lithium Battery LS14250, Strap,	- Temperature Sensor (TR-5106) Lithium Battery LS14250, Strap, Manual Set (Warranty Included)	
Data Collection Devices	Communication Port: TR-50U2 Data Collector: TR-57DCi		

^{*1:} Battery life depends upon the measuring environment, recording interval, and quality of the battery being used. When infrared communication function is enabled, battery life may be further shortened if the unit is used under the inverter type fluorescent lighting.

The specifications listed above are subject to change without notice.

^{*2:} This is the waterproof capacity of the data logger with the sensor connected

TR-5i Series - Specifications

Specifications for TF	R-55i				
Unit Type	TR-55i-TC	TR-55i-Pt	TR-55i-V	TR-55i-mA	TR-55i-P
Measurement Channels	Temperature 1ch	Temperature 1ch	Voltage 1ch	4-20mA 1ch	Pulse Count 1ch
Sensor	Thermocouple: Type K, J, T, S	Pt100, Pt1000 (3-wire, 4-wire *1)	-	-	-
Measurement Units	°C, °F	°C, °F	V, mV	mA	Р
Measurement Range	K: -199 to 1370 °C J: -199 to 1200 °C T: -199 to 400 °C S: -50 to 1760 °C	−199 to 600 °C	0 to 22 V	0 to 20 mA (Operational up to 40 mA)	- Input Signal: Non-voltage Contact Input Voltage Input (0 to 27 V) Detection Voltage Lo: 0.5 V or less Hi: 2.5 V or more Input Impedance Approx. 100 KΩ pull up Chattering Filter:
Accuracy (*2)	Thermocouple Measurement K, J, T: ±(0.3 °C + 0.3 % of reading) S: ±(1 °C + 0.3 % of reading) Cold Junction Compensation ±0.3 °C at 10 to 40 °C ±0.5 °C at -40 to 10 °C, 40 to 80 °C	±(0.3 °C + 0.3 % of reading) at 10 to 40 °C ±(0.5 °C + 0.3 % of reading) at -40 to 10 °C, 40 to 80 °C	±(0.5 mV + 0.3 % of reading) at 10 to 40 °C ±(1 mV + 0.5 % of reading) at -40 to 10 °C, 40 to 80 °C	±(0.05 mA + 0.3 % of reading) at 10 to 40 °C ±(0.1mA + 0.3 % of reading) at -40 to 10 °C, 40 to 80 °C	
	ON: 15 Hz or less Note: The temperature range shown above represents the operating environment of the Input Module. ON: 15 Hz or less OFF: 3.5 kHz or less				
Measurement Resolution	K, J, T : 0.1 °C S : approx. 0.2 °C	0.1 °C	Up to 400 mV : 0.1 mV Up to 800 mV : 0.2 mV Up to 999 mV : 0.4 mV Up to 3.2 V : 1 mV Up to 6.5 V : 2 mV Up to 9.999 V : 4 mV Up to 22 V : 10 mV	0.01 mA	Maximum Count 61,439 / Recording Interval
Logging Capacity	16,000 readings				
Recording Interval	Select from 15 choices: 1, 2, 5, 10, 15, 20, 30 sec. or 1, 2, 5, 10, 15, 20, 30, 60 min.				
Recording Mode	Endless (Overwrite oldest data when capacity is full) or One Time (Stop recording when capacity is full)				
LCD Display Items	Measurements, Recording Status, Battery Life Warning, etc.				
Communication Interfaces	Optical Communication / Infrared (IR) Communication: IrPHY 1.2 low power				
Power	Lithium Battery: LS14250 x 1				
Battery Life (*3)	Approx. 14 months (10 months with IR Communication Enabled)	Approx. 24 months (14 months with IR Communication Enabled)	Approx. 16 months (11 months with IR Communication Enabled)	Approx. 16 months (11 months with IR Communication Enabled)	Approx. 16 to 24 months (11 to 18 months with IR Communication Enabled)
Dimensions	H 62 mm x W 47 mm x D 19 mm (excluding protrusions and Input Module)				
Weight	Approx. 45 g				
Operating Environment	-40 to 80°C				
Waterproof Capacity (*4)	IP64: Splash proof (rated for use in daily life)				
	Input Module TCM-3010	Input Module PTM-3010	Input Module VIM-3010	Input Module AIM-3010	Input Module PIC-3150
Accessories	Lithium Battery LS14250, Strap, Manual Set (Warranty Included)				
Data Collection Devices		Communication Port: TR-50U2 Data Collector: TR-57DCi			

^{1:} In the case of a 4-wire will be left unused.

*2: For TR-55i-TC and TR-55i-Pt, sensor inaccuracies are not included.

*3: Battery life varies depending upon multiple factors including ambient temperature, recording interval, frequency of communication, and battery performance. All estimates are based on operations carried out with a new battery and are in no way a guarantee of actual battery life. Battery life may be shortened further if the unit is used under inverter type fluorescent lighting.

*4: This is the waterproof capacity of the data logger with the Input Module connected. Input Module itself is not water resistant.

The specifications listed above are subject to change without notice.

Data Collection Device Specifications			
Device Name	TR-57DCi	TR-50U2	
Compatible Devices	TR-5i Series: TR-51i / 52i / 55i-TC / 55i-Pt / 55i-V / 55i-mA / 55i-P TR-7Ui Series: TR-73U /74Ui / 76Ui (including S Type)	TR-5i Series: TR-51i / 52i / 55i-TC / 55i-Pt / 55i-V / 55i-mA / 55i-P	
Storage Capacity	Up to 256,000 readijngs When downloading from units filled to logging capacity - 16 units of TR-51i/52i - 15 units of TR-75i - 16 units of TR-71Ui/72Ui - 10 units of TR-73U/76Ui - 7 units of TR-74Ui When downloading from units of any type containing small amounts of data, it can store and manage up to 250 download sessions.	-	
Communication Interfaces	Between TR-57DCi - Data Logger(s) Optical Communication : TR-5i Series Infrared Communication : IrPHY 1.2 low power :TR-5i Series, TR-7Ui Series (*1) Serial Communication (RS-232C) : TR-7Ui Series(*2) Between TR-57DCi - PC USB Communication Serial Communication (RS-232C) (*3)	Between TR-50U2 - Data Logger(s) Optical Communication (proprietary protocol) Between TR-50U2 - PC USB Communication	
Power	AAA Alkaline Battery x 2, AAA Ni-MH Battery x 2, USB bus power, AC adaptor AD-06A1 or AD-06C1	USB bus power	
Battery Life	About 100 days at 1 hour of daily use (*4)	-	
Dimensions	H 125 mm x W 58 mm x D 25.8 mm (excluding protrusions) H 80 mm x W 56 mm x D 16.5 mm (excluding protrusions)		
Weight	Approx. 90 g	Approx. 25 g	
Operating Environment	Temperature: 0 to 50°C Humidity: 90%RH or less (no condensation)	Temperature: -10 to 60 °C Humidity: 90 %RH or less (no condensation)	
Accessaries	AAA Alkaline Battery LR03 x 2, USB Mini-B Cable US-15C, Serial Communication Cable TR-6C10, Software CD-ROM, User's Manual Set (Warranty Included) x 1	USB Mini-B Cable US-15C, Software CD-ROM, User's Manual Set (Warranty Included) x 1	
Software (*5)	T&D Recorder for Windows (TR-5, 7xU)		
Compatible OS (*6)	Microsoft Windows 10 32 / 64 bit Microsoft Windows 8 32 / 64 bit Microsoft Windows 7 32 / 64 bit		
Display Languages (*7)	English		
Other	The Microsoft .NET Framework 3.5 SP1 is required.		

^{*1:} Infrared Communication can be used only to download recorded data, and not to make recording settings.

^{*2:} The following cables are necessary for serial communication with data loggers: TR-6C10 (included) for TR-7Ui series.

^{*2:} The following cables are necessary for serial communication with data loggers: TR-6C10 (included) for TR-7UI series.

*3: The optional serial communication cable TR-07C is necessary for serial communication with PC.

*4: Battery life varies depending upon multiple factors including ambient temperature, frequency of communication, and battery performance. All estimates are based on operations carried out with a new battery and are in no way a guarantee of actual battery life.

*5: For TR-74Ui and TR-76Ui, only the data downloaded via TR-57DCi can be used with "T&D Recorder for Windows (TR-5, 7xU)".

*6: For installation, it is necessary to have Administrator (Computer Administrator) rights.

*7: We recommend using an operating system in the same language as the display language. Operation in different languages is not guaranteed.

The specifications listed above are subject to change without notice.

www.tandd.com

- The colors of the product in this document may vary from actual colors.
 Specifications are subject to change without notice.
- Microsoft® and Windows® are registered trademarks of Microsoft Corporation USA and are binding in the USA, Japan and all other countries. Windows Vista is either a registered trademark or trademark of Microsoft Corporation in the United States, Japan, and/or other countries.
- All registered trademarks, company names, product names and logos mentioned herein or for products being used are the properties of T&D Corporation or of their respective owners.
- This product has been designed for private and/or industrial use only. It is not for use
 in situations where strict safety precautions are necessary such as in connection
 with medical equipment, whether directly or indirectly.



817-1 Shimadachi, Matsumoto, Nagano 390-0852, Japan Please send your inquiries to:
E-mail: sales@tandd.com
Facsimile: (+81) 263-40-3152